

MONITORING SENTIMENT FOR DOMESTIC AND INTRA-EUROPEAN TRAVEL





WAVE 17 RESEARCH HIGHLIGHTS

Europeans still want to travel, but less than a year ago – leisure trips are slightly down while business trips have increased

This report monitors sentiment and short-term plans for domestic and intra-European travel and is the **17**th wave of a market research project¹ which began in September 2020. Results are based on data collected in September 2023 from Europeans in 10 high-volume source markets.

- 68% of Europeans plan to travel between October 2023 and March 2024, representing a 3% decrease compared to a year ago. The desire to travel is strongest among Europeans aged over 35 (71%) and comparatively lower (61%) among the 18-34-year-olds.
- 38% of Europeans plan to travel during the autumn months (October-November), and another 32% during the Christmas period (December-January).
- Visiting a neighbouring country is the leading choice for 32% of travellers, followed by visiting a non-neighbouring European country (28%).
- Intentions for leisure trips (69%) slightly decrease compared to a year ago (72%), while the share of travellers planning a business trip rises to 8% (+3% compared to the same period in 2022).
- With summer behind, Sun & Beach trips give way to **City Breaks** (19%), **Culture & Heritage** (17%), and **Nature & Outdoor** (14%) trips as the leading choice for the colder months.

2

WAVE 17 RESEARCH HIGHLIGHTS


Use of greener transport options rises to an all-time high

- Half of Europeans will fly to their next travel destination. At the same time, the use of train or bus services for travelling rises to the highest-recorded level (17%, up by 5% compared to a year ago), serving as a greener alternative to driving (25%, down by 7% compared to 2022).
- The share of travellers planning to **spend up to 1,000 euros (44%) drops** (-9%) compared to a year ago, while the share of those with a budget of **over 1,500 euros increases by 7%** (34%). Interestingly, the **intended length of stay remains similar to the same period last year** despite travel price inflation.
- 4-6 nights remains the most common length of stay for Europeans (29%). The share of travellers who plan trips for more than 7 nights increases with age from 36% among Europeans aged 18-24 to 42% in the +54 age group.
- Hotels remain the leading accommodation choice for 53% of Europeans and have strengthened their position compared to the summer 2023 (+3%), being followed by short-term rentals (15%).
- 45% of travellers have partially or fully booked their next trip, down by 11% compared to the pre-summer booking rush recorded in the previous wave (conducted in May 2023).
- Pleasant weather (19%), attractive deals (17%) and friendly locals (12%) remain Europeans' top criteria for choosing their next travel destination.

WAVE 17 RESEARCH HIGHLIGHTS

Financial worries and extreme weather concerns shape European travel patterns

- Travel price inflation (22%) and personal finances (16%) top Europeans' travel-related worries, followed by a 7% surge in concerns regarding extreme weather events (14%) compared to the summer.
- As economic pressures remain, 22% of Europeans will opt for off-season trips, 13% will travel to more affordable destinations, and 13% will book activities and flights in advance.
- While at the destination, 17% will limit their shopping, and 15% will select less expensive accommodation and more affordable restaurants.
- Travellers aged 35-44 and those over 55 both **pursue value for money actively**, with the former booking flights and activities in advance and the latter favouring more affordable choices.
- The ongoing war in Ukraine affected the travel plans of 37% of Europeans, and a considerable 13% will avoid countries close to the conflict zone (+3% compared to a year ago).



4

RECOMMENDATIONS FOR DESTINATIONS

Rise in off-season travel and less popular destinations



- Extreme weather events are now Europeans' third biggest travel-related concern. Destinations can enhance
 their tourism resilience level by reviewing the destination's crisis management plan, revamping their
 tourism crisis handbook, creating self-assessment crisis-readiness tools and workshops for SMEs, and
 launching projects for a climate-resilient infrastructure (i.e., sea walls, flood defences, managing vegetation
 for reducing the risk of wildfires).
- Destinations that attract the senior travel segment, especially those seeking longer stays, should prioritise promoting favourable weather conditions (32%), low crowd levels (31%), and convenient transportation options (31%) the top criteria for this segment when selecting a destination.
- A growing share of Europeans plan to travel beyond Europe's tourism hotspots, with a rising interest in more affordable destinations (13%). More affordable destinations are advised to **highlight their price attractiveness** and their offering of higher value for the travellers' budget.
- Off-season trips are a rising trend among Europeans adapting to travel-cost inflation (22%). By launching off-season campaigns, destinations can better spread tourism loads, provide a much-desired crowd-free experience, and offer attractive deals.

RECOMMENDATIONS FOR BUSINESSES



Destinations for Christmas and New Year are chosen but not yet booked

- 44% of Europeans planning to travel around Christmas and New Year (December 2023-January 2024) have chosen their destination but have not yet booked. These travellers are more concerned by travel price inflation (49% vs 34% of Europeans who have partially/ fully booked their next trip) and by the economic situation (35% vs 26%). In response to these concerns, marketing campaigns for this audience should reassure Europeans' confidence in early booking as the right financial decision, by promoting early-bird deals and 'book now pay later' offers.
- As trips by train gain popularity, tourism businesses close to train stations can join efforts to **create driving-free travel itineraries that match the top interests of railway travellers**: enjoying nature (37%), experiencing the local culture (35%) and seeing famous landmarks (33%).
- Preference for hotel stays is higher among more mature travellers; hoteliers can target Europeans over the age of 54, emphasising the opportunity to visit famous landmarks, explore the local culture, and learn about the destination's culture and history in addition to the hotel experience.
- 26% of travellers concerned by their environmental footprint are aged over 54 (vs only 15% among travellers aged 18-24), and businesses with a sustainable tourism certificate could target Europeans in this moremature age cohort.

CONTENTS

01.

02.

P. 27

03.

04.

TRAVEL

PLANS P. 9 PLANNING

THE DETAILS

P. 37

TRAVEL

CONCERNS

METHODOLOGICAL

ANNEX

P. 43

Reading the data

Wave 17

1. Dates on the graphs refer to the following data collection periods for each research wave:

	<u>Wave 13</u>	<u>Wave 14</u>	<u>Wave 15</u>	<u>Wave 16</u>	<u>Wave 17</u>
Survey dates	13-23 Sept '22	15-29 Dec '22	1-7 March '23	8 May-4 June '23*	11-26 Sept '23

2. To present Wave 17 timings in which respondents are 'most likely to take their next trip', the following time periods should be used as a reference:

• In 1-2 months: October-November 2023

• In 3-4 months: December 2023 - January 2024

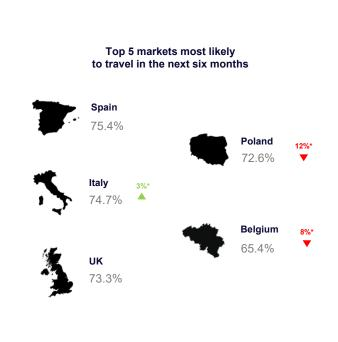
• In 5-6 months: February - March 2024

- 3. To present data and insights, the following distinct groups have been analysed:
 - Total respondents: 5,993
 - Respondents most likely to travel in the next 6 months: 4,062
 - Respondents planning to travel internationally within Europe (not necessarily in the next 6 months): 4,852
- 4. Significant changes between current and previous waves are calculated on a 2.5% significance level. Statistically significant differences are marked using the following symbols:
 - Increasing ▲, decreasing ▼
 - Numbers next to the arrows reflect the actual change in the share of respondents selecting a specific response between current and previous waves
- 6. All data and insights refer to domestic and intra-European travel, unless otherwise stated.

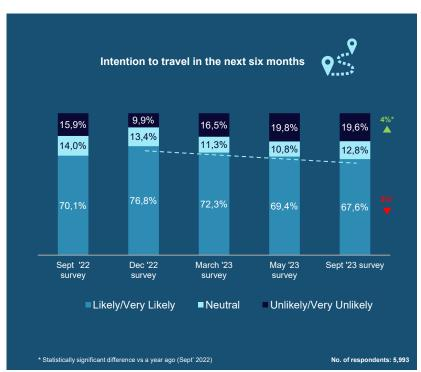
NOTE: Fieldwork for Wave 17 was conducted before the Israeli-Palestinian conflict, ignited in early October 2023



Over 2 in 3 Europeans plan to travel in the coming 6 months - a third consecutive decrease since the beginnings of 2023 and 3% below September 2022, possibly due to inflation

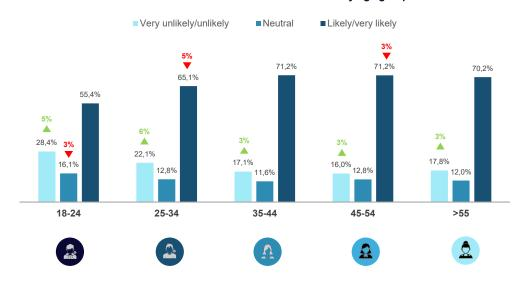







Europeans over the age of 35 are the most eager to travel; desire to travel drops by 5% among those aged 25-34

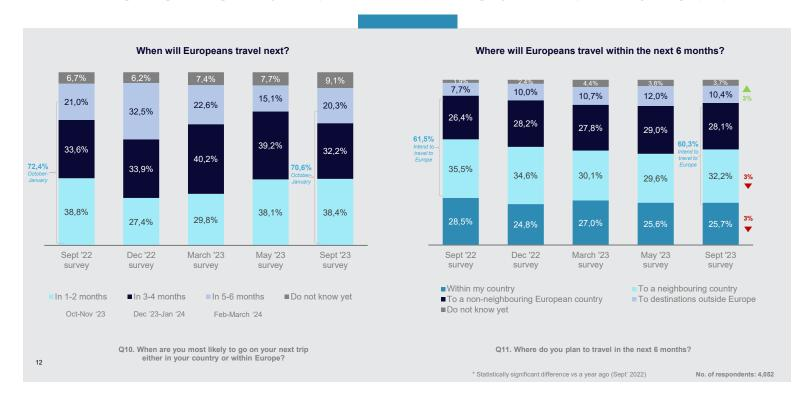
Intention to travel in the next six months by age group







38% of Europeans plan to travel in the autumn months (October-November 2023); visiting a neighbouring country is the preferred choice (32%), slightly down compared to a year ago (-3%)



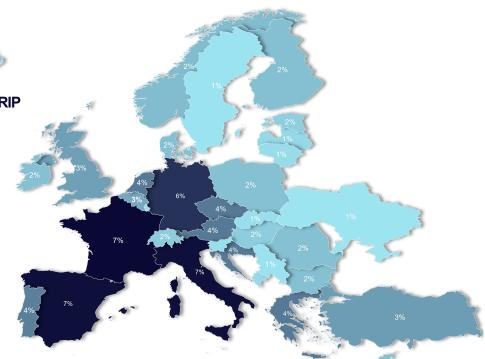
Sept '23 survey

PREFERRED COUNTRIES FOR EUROPEANS' NEXT INTERNATIONAL TRIP

TOP 10 COUNTRIES

France	^{3%} 7,4%
Italy	7,0% 21%
Spain	6,8%
Germany	5,7%
Greece	4,4%
Austria	3,8%
Croatia	3,7%
Czech Republic	3,7%
Portugal	3,7%
United Kingdom	3,2%

^{*} Please use this map as a reference only No. of respondents: 4,852



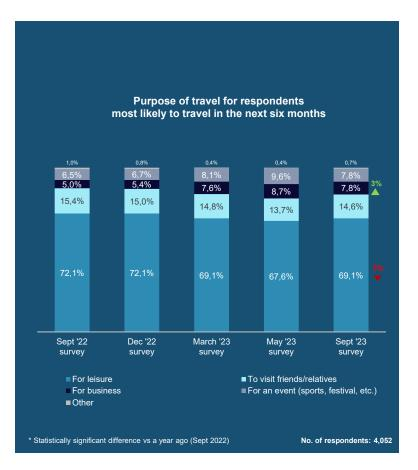
¹³ Q13. To which country(ies) do you plan to travel next?

Business trips register a 3% annual increase, mainly driven by German, Spanish and Swiss travellers

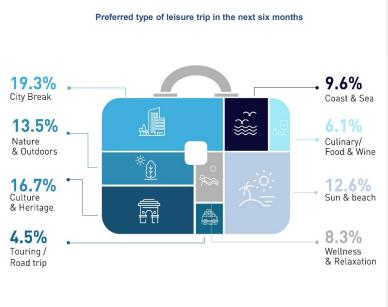


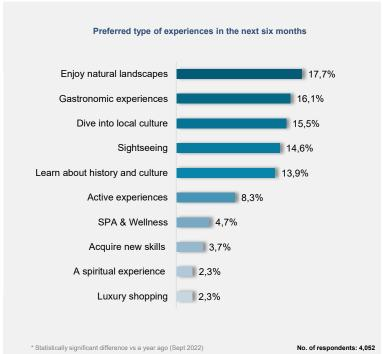
¹⁴ Q9. For what reason are you most likely to travel within Europe next?

Results for business trip per country are indicative due to small sample bases



City Breaks, Culture & Heritage travels, and Nature & Outdoors getaways continue to hold sway as the most sought-after holiday types among Europeans in the coming months





Q16. What type of leisure trip within Europe are you most likely to undertake next?

Q6. Which of the following travel experiences will you look for during your next trip to Europe?

EUROPEANS' MOST IN-DEMAND TRIP TYPES AND EXPERIENCES

Travel horizon: October 2023 - March 2024

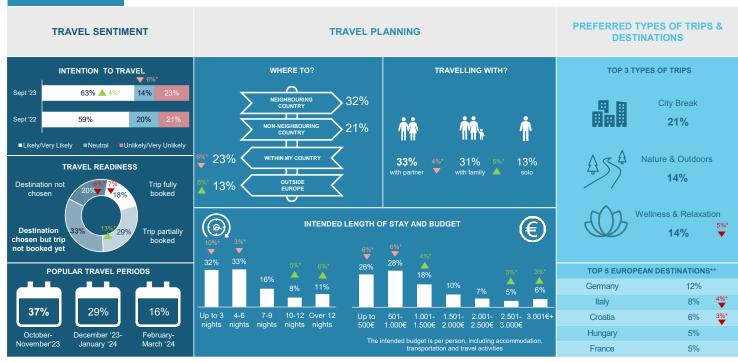
		Break	Culture &	Heritage	Nature & Outdoors		Sun & Beach	
AGE GROUPS MOST INTERESTED IN THIS TYPE OF TRIP	27% >55	21% 25-34	36% >55	22% 45-54	29% >55	23% 35-44	24% 25-34	24% 35-44
MOST COMMON LENGTH OF STAY & BUDGET	45% 4-6 nights 36% Up to 3 nights	36% 500-1000 € 21% Up to 500 €	46% 4-6 nights 21% Up to 3 nights	26% 500-1000 € 22% 1001-1500 €	41% 4-6 nights 28% 7-9 nights	28% 500-1000 € 24% 1001-1500 €	31% 4-6 nights 31% 7-9 nights	31% 500-1000 € 20% 1001-1500 €
TOP 4 EXPERIENCES TO TRY	20% Sightseeing 17% Learn about history 17% Dive into local culture 17% Gastronomic experiences		22% Learn about history 18% Dive into local culture 16% Sightseeing 15% Enjoy natural landscapes		26% Enjoy natural landscapes 15% Gastronomic experiences 14% Dive into local culture 12% Active experiences		19% Enjoy natural landscapes 17% Gastronomic experiences 15% Dive into local culture 14% Sightseeing	

Analysis of preferred type of leisure trip by age, length of stay, budget and types of experiences

No. of respondents: 4,052

SNAPSHOT: AUSTRIAN TRAVEL PLANS

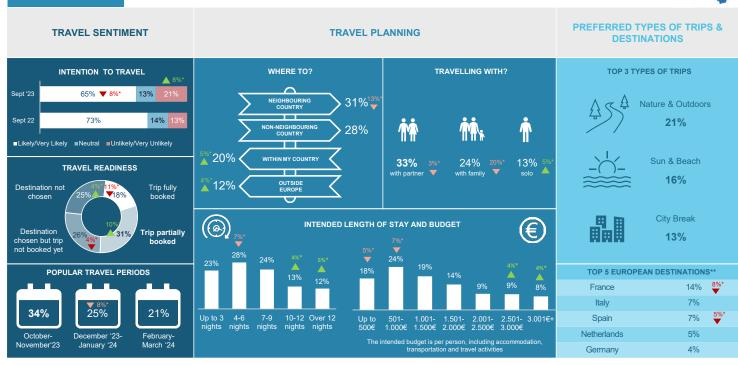




^{*} Significant increase 📥 or decrease 🔻 vs the same time last year

SNAPSHOT: BELGIAN TRAVEL PLANS

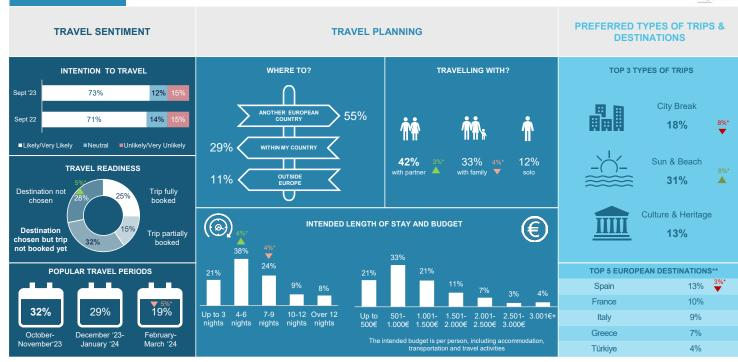




^{*} Significant increase A or decrease vs the same time last year

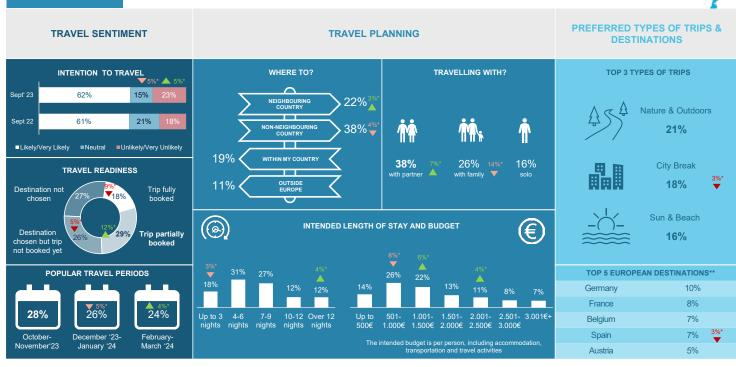
SNAPSHOT: BRITISH TRAVEL PLANS





^{*} Significant increase or decrease vs the same time last year

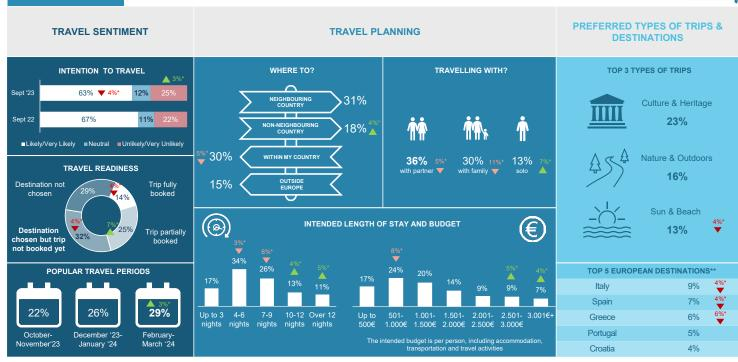
SNAPSHOT: DUTCH TRAVEL PLANS



^{*} Significant increase 📥 or decrease 🔻 vs the same time last year

SNAPSHOT: FRENCH TRAVEL PLANS

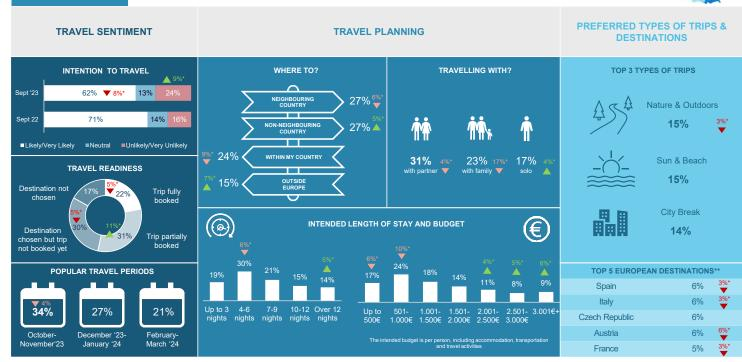




^{*} Significant increase A or decrease vs the same time last year

SNAPSHOT: GERMAN TRAVEL PLANS

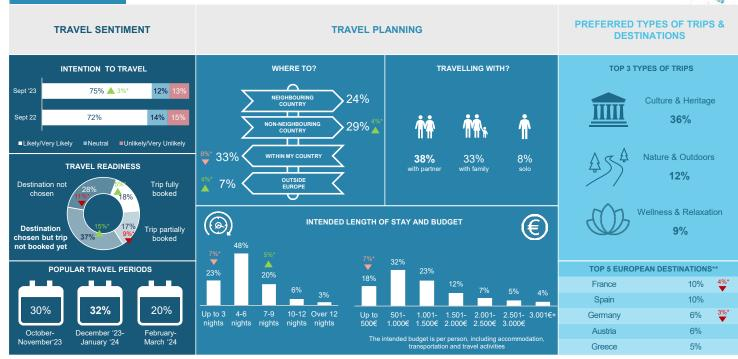




^{*} Significant increase 🛕 or decrease 🔻 vs the same time last year

SNAPSHOT: ITALIAN TRAVEL PLANS

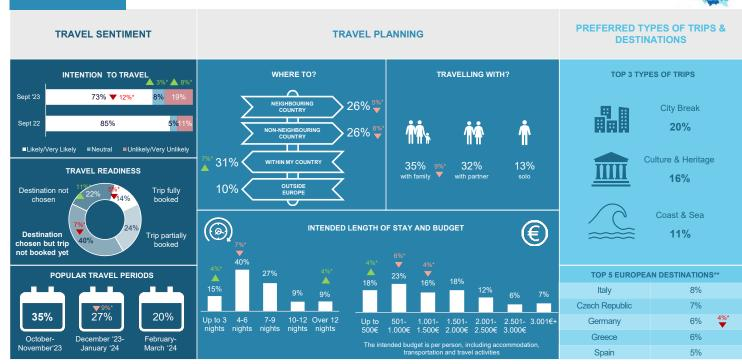




^{*} Significant increase A or decrease vs the same time last year

SNAPSHOT: POLISH TRAVEL PLANS

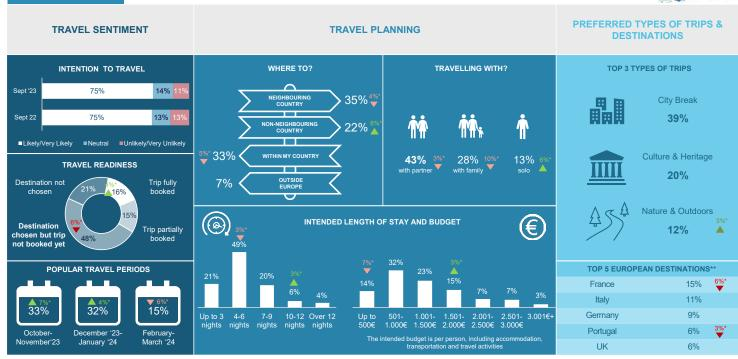




^{*} Significant increase 📥 or decrease 🔻 vs the same time last year

SNAPSHOT: SPANISH TRAVEL PLANS

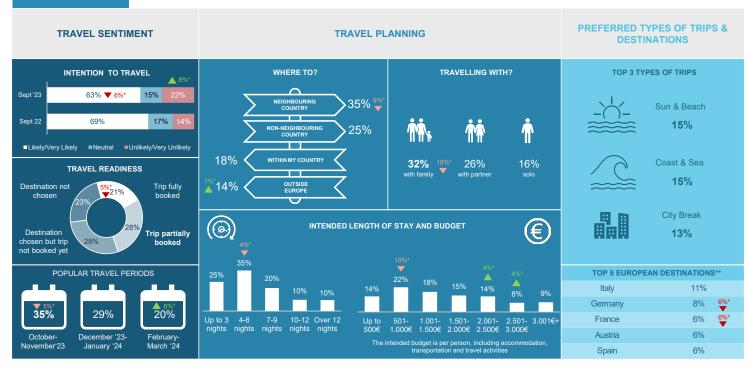




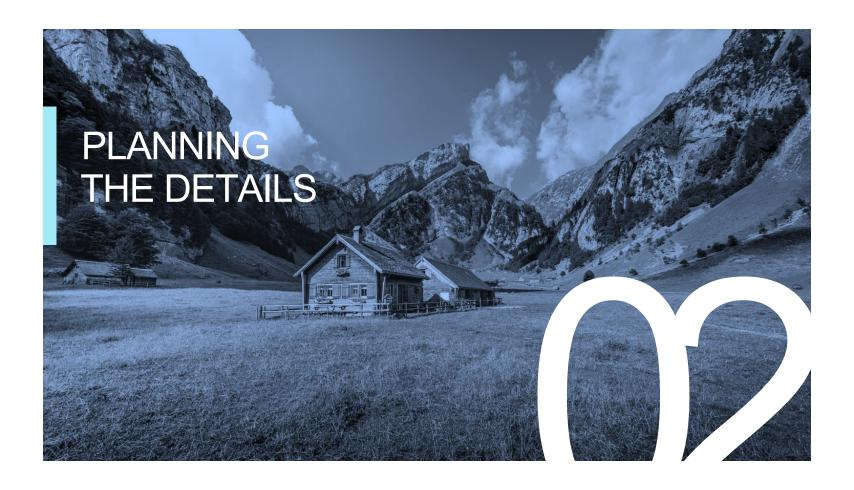
^{*} Significant increase 📥 or decrease 🔻 vs the same time last year

SNAPSHOT: SWISS TRAVEL PLANS



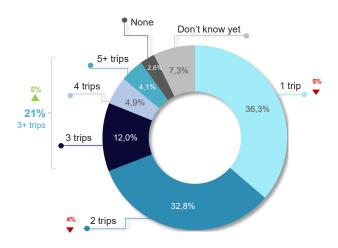


^{*} Significant increase A or decrease vs the same time last year



36% of Europeans plan to travel once by March 2024 (-5% vs a year ago); taking three or more trips is up by 5% - mainly among Europeans travelling solo or with their friends

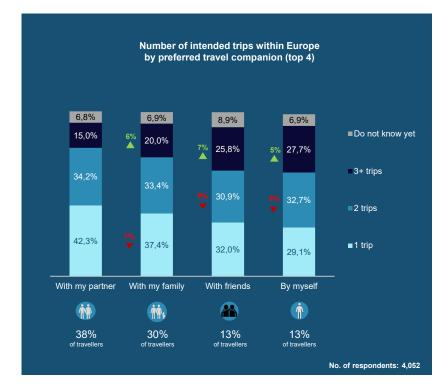
Number of intended trips within Europe in the next six months



Sept '23 survey

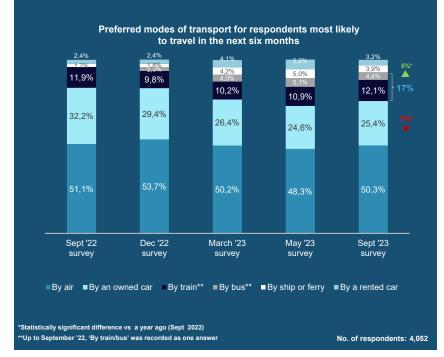
18 Q8. How many trips do you plan to take in the next 6 months, within Europe?

* Statistically significant difference vs a year ago (Sept 2022)



Interest in train and bus travel (17%) increases; these transport options serve as a green alternative to driving, which drops by 7% compared to a year ago





¹⁹ Q13. Which of the following modes of transport would you most consider using during your next trip within Europe?

The anticipated duration of holidays remains the same while spending increases: more travellers are budgeting over 1,500 euros per trip, while budgets of up to 1,000 euros are on the decline



TRAVELLERS IN ORGANISED GROUPS AND FOR BUSINESS PURPOSES SPEND MORE

39% of Europeans travelling with an organised group or with a business colleague plan to spend over 2,000 euros, compared to only 22% among Europeans travelling with their family

20 Q17. What would be the length of your next overnight trip?

Q18. How much do you intend to spend on your next overnight trip (per person, including accommodation, transportation and travel activities)?

No. of respondents: 4,052

BUDGET ALLOCATION BY TRIP LENGTH

The budget is per person per trip, including accommodation, transportation and travel activities

	< 3 nights	4-6 nights	7-9 nights	
< 500 euros	39%	14%	7%	
501 - 1,000 euros	34%	34%	23%	
1,001 - 1,500 euros	12%	25%	24%	
1,501 - 2,000 euros	6%	12%	19%	
2,001 - 2,500 euros	3%	7%	14%	

Compared to Culture & Heritage travellers, City Break travellers are more likely to take a micro trip of up to 3 nights (36% vs. 21%) and to spend up to 1,000 euros (56% vs. 42%).

Furthermore, 50% of Europeans with a passion for city tourism will spend up to 1,000 euros, compared to 44% among food lovers and 38% among explorers of cultural identity and roots.

No. of respondents: 4,165

Q18. How much do you intend to spend on your next overnight trip (per person, including accommodation, transportation and travel activities)?



²¹ Q17. What would be the length of your next overnight trip?

The mature travellers are the ones envisaging longer stays

Europeans aged 25-54 are more likely to spend over 1,500 euros on their trip

Intended length of stay (nights)

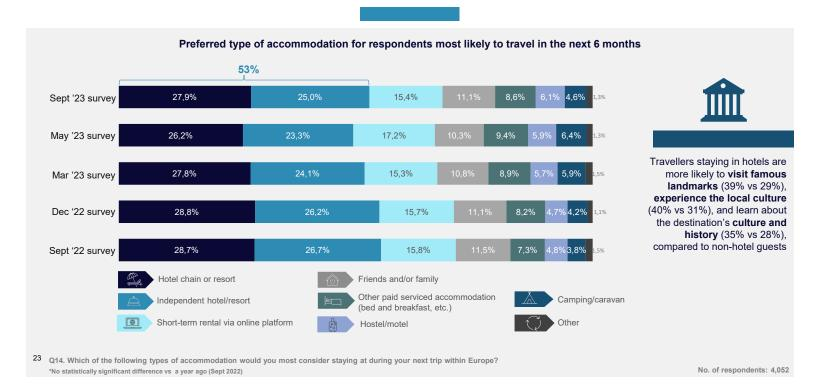
Envisaged budget

The budget is per person per trip, including accommodation, transportation and travel activities



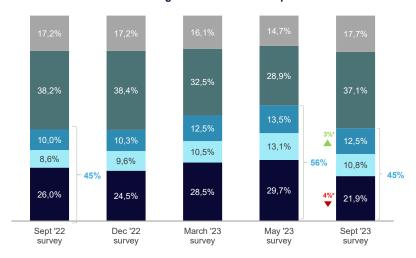
22 Q17. What would be the length of your next overnight trip?
Q18. How much do you intend to spend on your next overnight trip (per person, including accommodation, transportation and travel activities)?

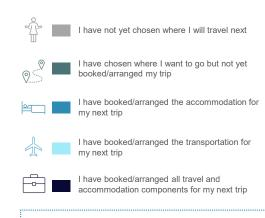
53% of Europeans prefer to stay in a hotel, and 15% opt for short-term rentals - similar to a year ago



45% of travellers have already partially or fully booked their next trip - same as last year and down by 11% compared to the pre-summer booking rush

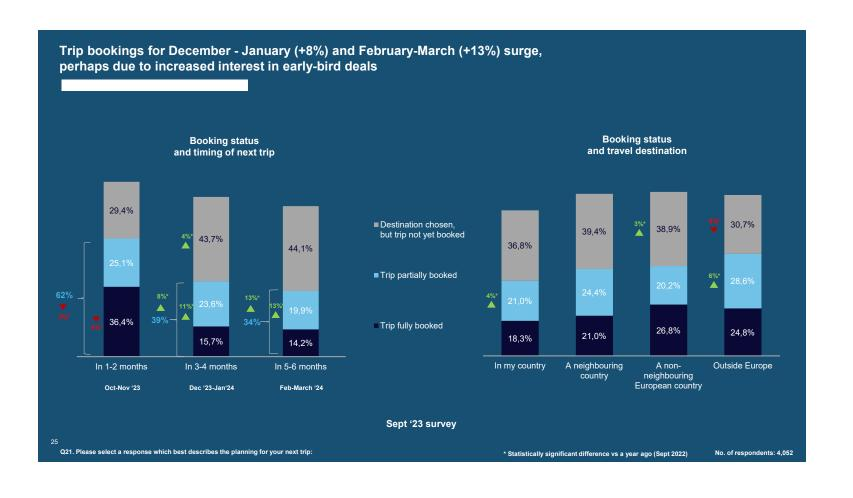
Planning status for the next trip



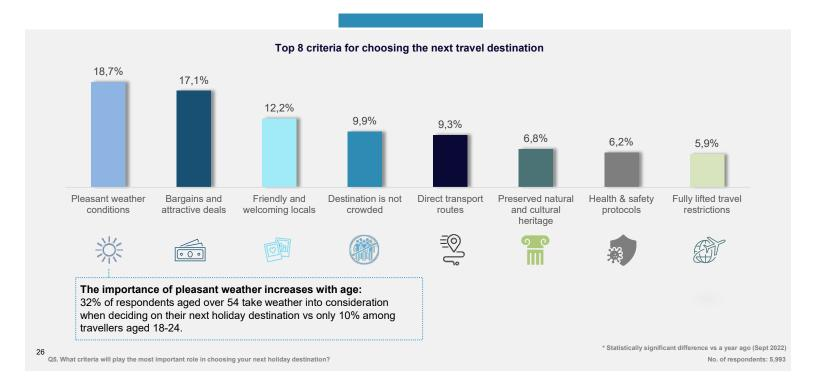


The type of trip may determine the time of booking

Those who choose cruises (56%), beach breaks (44%) and wellness trips (44%) are more likely to book ahead, compared to holiday makers who prefer culture and heritage (37%) or city breaks (38%).



Pleasant weather, good deals and friendly locals are still top criteria for Europeans choosing a travel destination





WHAT DO EUROPEAN TRAVELLERS WORRY ABOUT?


Inflation and personal finances continue to top Europeans' concerns, while concerns regarding extreme weather events spike by 7% after a volatile summer across Europe

The biggest concerns about travelling within Europe (Sept' 23 survey)



Top 4 markets concerned with rising travel costs	Top 4 markets concerned with personal finances				
Poland	Poland				
27%	17%				
Spain	UK				
24%	17%				
Italy	Spain				
24%	16%				
France	Belgium				
24%	16%				

The effect of the ongoing war in Ukraine on the travel plans of Europeans increases (+8%), and a considerable 13% have avoided countries neighbouring the conflict zone (+3%)



AMID RISING COSTS, EUROPEANS ADAPT TRAVEL PREFERENCES AND BOOKING BEHAVIOR PRIOR TO REACHING THEIR DESTINATIONS



Q19. In the context of inflation and rising travel costs, which of the following travel behaviours are you most likely to adopt before reaching your next destination?

* Statistically significant difference vs May 2023

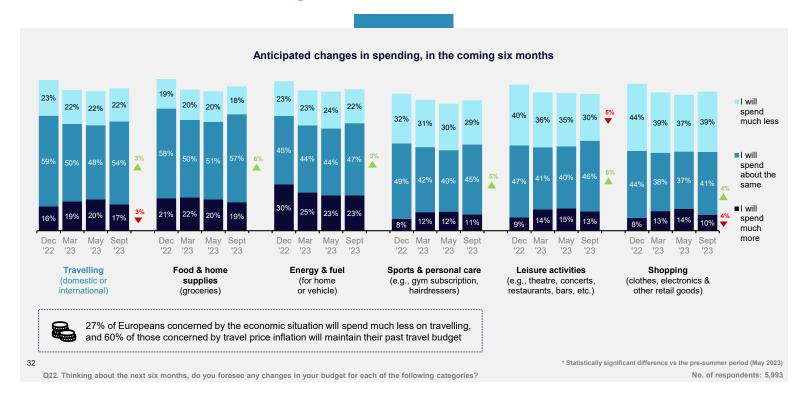
THE IN-DESTINATION BEHAVIOR IS CHANGING TOO TO FIT WITHIN THE AVAILABLE BUDGET



Q20. In the context of inflation and rising costs of travel, which of the following travel behaviours are you most likely to adopt during your next vacation?

No. of respondents: 4,052

Travel remains a key necessity in Europeans' life: 54% of the respondents aim to maintain a similar travel budget in the next months, while 17% intend to increase it





METHODOLOGICAL DETAILS

THE SURVEY

- The report is the result of online market research of Europeans who took at least two overnight trips during the last three years (2020-2022)
- · Distribution/data collection period:
 - Wave 13: 13-23 September 2022; sample = 5,988 / Wave 14: 15-29 December 2022; sample = 6,000 / Wave 15: 1-7 March 2023; sample = 6,000 / Wave 16: 8 May-4 June 2023; sample = 6,002 / Wave 17: 11 -26 September 2023; sample = 5,993
 - Countries: Germany, United Kingdom, France, Netherlands, Italy, Belgium, Switzerland, Spain, Poland and Austria
 - Languages: English, French, German, Italian, Spanish, Polish and Dutch
- Research themes examined: travel personas (one question), travel concerns and impact of external shocks on travel (8 questions), and travel intentions, preferences and trip planning (13 questions)
- 47% of the Wave 17 survey respondents are male and 53% are female. Sample size and age groups are listed below:

		Country								Total		
		UK	IT	ES	AT	FR	DE	PL	BE	CH	NL	
Age	18 - 24	88	70	44	88	96	92	56	79	81	87	781
	25 - 34	136	112	73	143	128	152	106	129	133	139	1,251
	35 - 44	126	134	103	115	140	150	120	82	105	93	1,168
	45 - 54	138	168	105	76	146	168	92	111	103	84	1,191
	≥55	262	266	175	78	240	188	126	99	71	97	1,602
Total		750	750	500	500	750	750	500	500	493	500	5,993

Copyright © 2023 European Travel Commission (ETC)

Study on Monitoring Sentiment for Intra-European Travel

All rights reserved. The contents of this report may be quoted, provided the source is given accurately and clearly. Distribution or reproduction in full is permitted for own or internal use only.

While we encourage distribution via publicly accessible websites, this should be done via a link to ETC's corporate website, www.etc-corporate.org

Data sources: This report is based on research conducted by MINDHAUS (www.mindhaus.gr) and should be interpreted by users according to their needs.

Please note that while every possible effort has been made to ensure the data in this report is accurate, it is not possible to eliminate every margin of error.

Published by the European Travel Commission

Rue du Marché aux Herbes, 61, 1000 Brussels, Belgium Website: www.etc-corporate.org Email: info@visiteurope.com

ISBN No: 978-92-95107-69-4

Cover photo: Simon Spring
Design: MINDHAUS





