

BRIDGESTREET.COM



# THE BLEISURE REPORT 2014

EXCLUSIVE ...

RESIDENCES.

ApartHotels...

LIVING. By Bridgestreet PLACES...

STUDYO.

# THE BLEISURE REPORT 2014

BridgeStreet Global Hospitality's Bleisure Study, a recent survey of 640 international guests.

### EXECUTIVE SUMMARY

#### Travel habits

- The majority of annual travel is for leisure, with business making up 30% or less
- 83% of respondents use time on business trips to explore the city they're visiting
- Six out of 10 travelers are away from home on business 10 or more days per year, with two of those travelers away for 60+ days

#### Rising bleisure trends

- The majority of respondents (60%) have taken bleisure trips, with most (30%) respondents adding two vacation days to business trips
- Nearly half of respondents (46%) add personal travel days to business travel "every trip" or to "most trips"
- The three most popular bleisure activities are:
  - 1. Sightseeing
  - 2. Dining
  - 3. Arts/Culture
- 96% of respondents believe they gain cultural experience/knowledge through bleisure trips
- The top reason for bleisure travel is a desire to see the world and gain cultural experiences
- More than half (54%) of travelers that take bleisure trips bring their family members or significant other with them

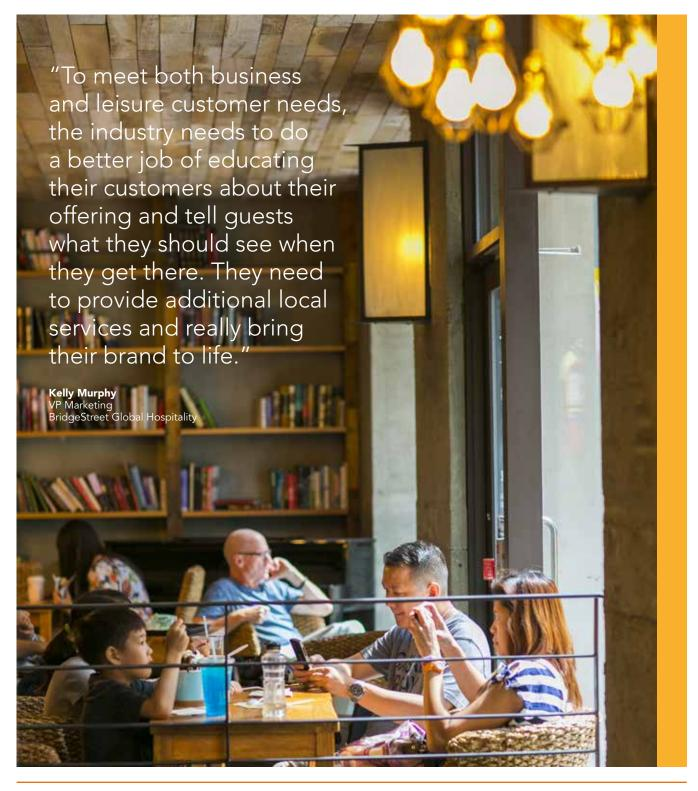
#### Bleisure sentiment

- 20% of travelers have not taken bleisure trips, but would like to
- 78% of respondents agree that adding leisure days to business travel adds value to work assignments
- Six out of 10 of respondents are more likely to take bleisure trips today than they were five years ago
- 73% of travelers feel bleisure opportunities benefit them as an employee

#### Younger business travelers

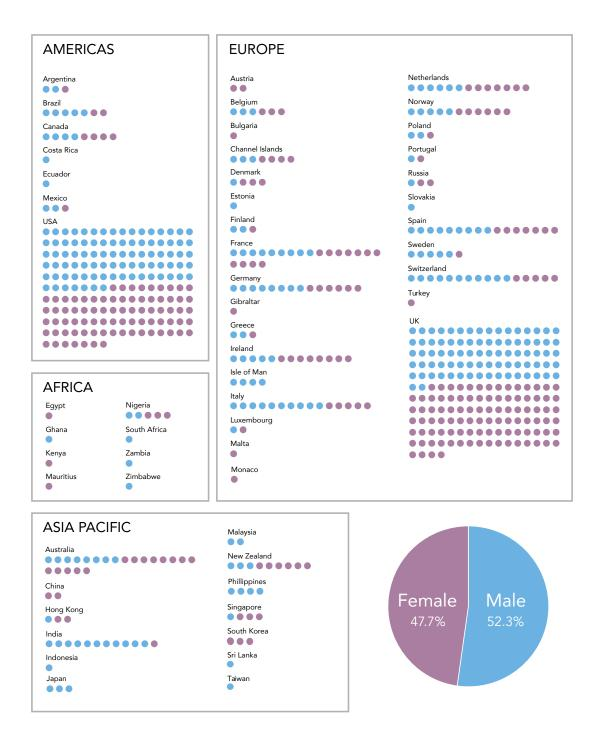
- The primary reason for bleisure travel among travelers under 35 is because they are in a city they've never been to
- 39% do not bring a significant other or family member with them, but would like to
- 94% of younger travelers are "more than" or "equally" likely to take a bleisure trip in the next five years – significantly higher than the worldwide average

## ABOUT THE STUDY



# ABOUT THE STUDY

### STUDY PARTICIPANTS BY REGION, COUNTRY AND GENDER



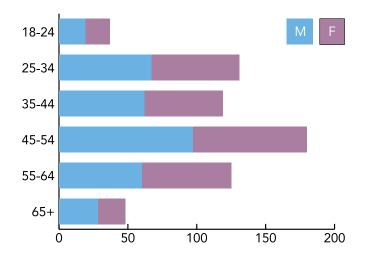
# ABOUT THE STUDY


### STUDY PARTICIPANTS BY AGE RANGE AND GENDER

The most dominant age range of our study group by far is 45-54 years olds. This is as expected, as the average age of business travelers is 47.5 (U.S. Travel Association).

But close attention should be paid to the fast-growing 25-34 age group – the Millennials. More dominant in this study than the 35-44 age range, this is a generation that are natural inhabitants of the digital, blurred lifestyle and are very open to bleisure travel.

Says cultural intelligence strategist Miriam Rayman, "The bleisure generation was a particularly entrepreneurial type who would turn an evening out over drinks into a networking opportunity, where Facebook could just as easily be a place to win clients."

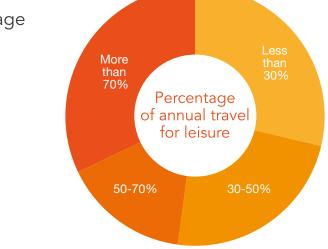




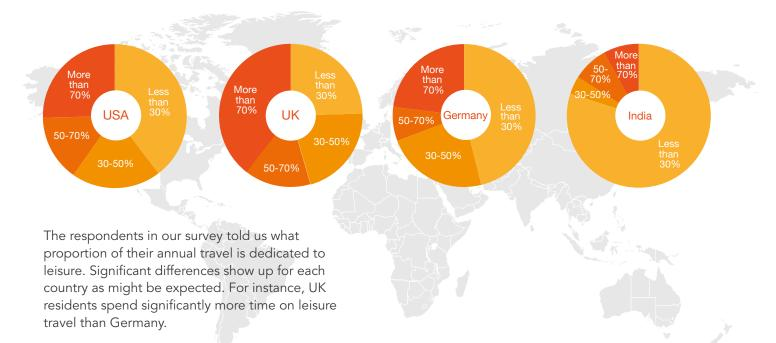


### PERCENTAGE OF ANNUAL TRAVEL FOR LEISURE

Worldwide average



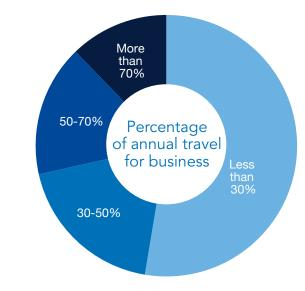
### PERCENTAGE OF ANNUAL TRAVEL FOR LEISURE BY COUNTRY



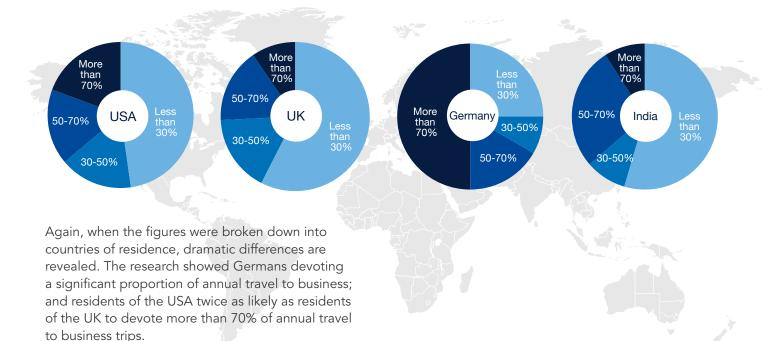


### PERCENTAGE OF ANNUAL TRAVEL FOR BUSINESS

When asked specifically what percentage of annual travel was dedicated to business, for more than half of the respondents the figure was less than 30%.



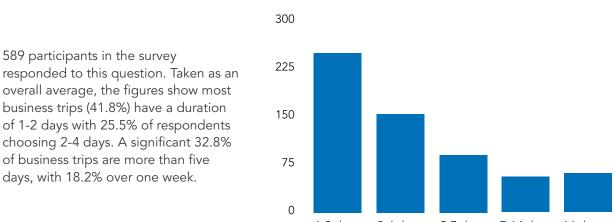
### PERCENTAGE OF ANNUAL TRAVEL FOR BUSINESS BY COUNTRY



### DURATION OF TYPICAL BUSINESS TRIP – WORLDWIDE

#### Question

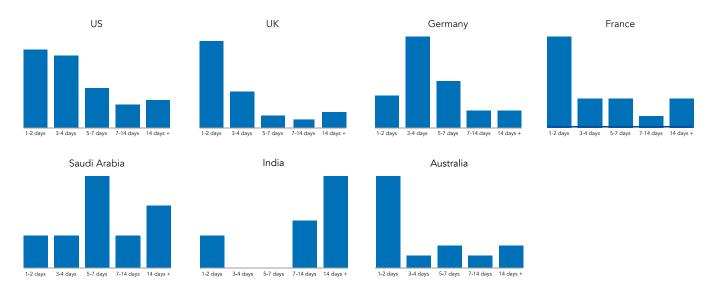
#### What is the duration of your typical business trip?



#### 1-2 days 3-4 days 5-7 days 7-14 days 14 days +

#### DURATION OF TYPICAL BUSINESS TRIP BY COUNTRY

Again, there are significant differences when the results are broken down by country.



#### Notes

1. UK and France residents have very similar travel patterns for business – short stays rule for them.

2. US stronger on 3-4 and 5-7 days.

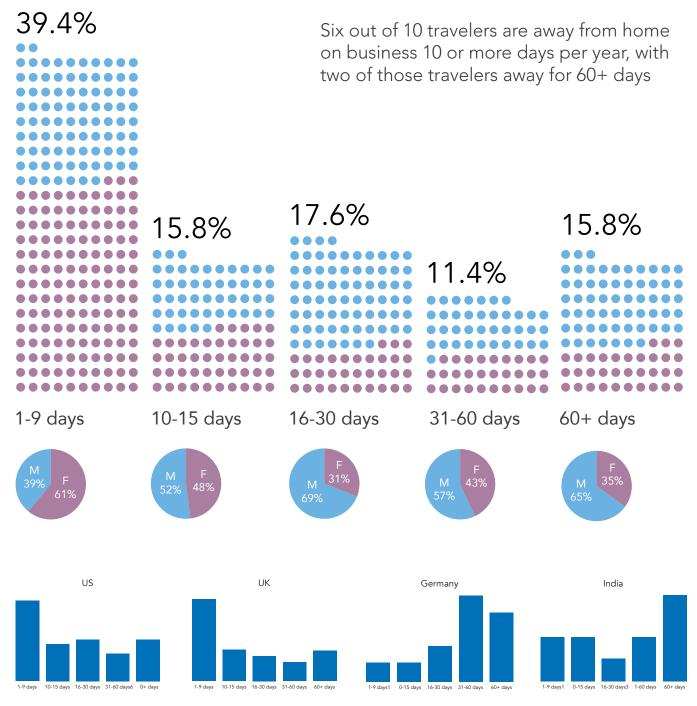
3. Germany strongest on 3-4 days.

3. Saudi Arabia significantly strongest on 5-7 day business trips.

4. India notable for strength of long stays with negligable activity around 3-7 days.

5. Australia shows high frequency of inter-state business trips.

#### DAYS PER YEAR AWAY ON BUSINESS



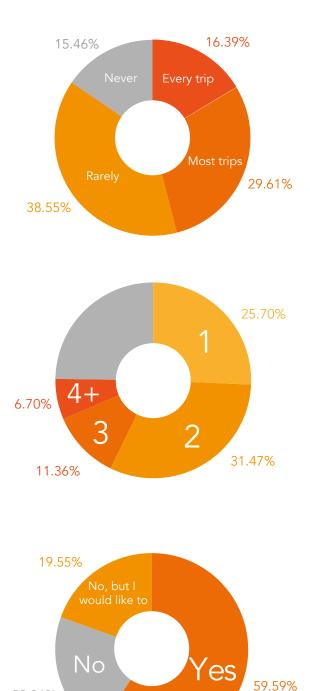
Significant national differences are revealed once the data is split into places of residence.

### PERSONAL TRAVEL DAYS

#### Question

How often do you add personal travel days to your business trips?

Nearly half of respondents (46%) add personal travel days to business travel "every trip" or "most trips"



Question

Ouestion

# When you add personal days onto business travel, how many days do you typically tack on?

Nearly 50% of respondents add on two or more leisure days to business trips.


Have you taken 'bleisure' trips while traveling,

Nearly 80% do add, or would like to add, 'bleisure' trips while traveling for business. 25% of those that

blending business travel with leisure?

answered 'No' cited lack of time.

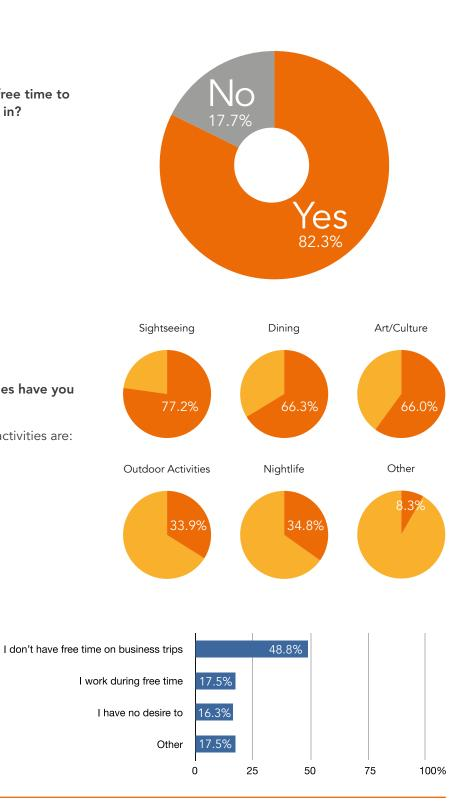
20.86%



### EXPLORING THE CITY

#### Question

During business travel, do you use free time to explore/experience the city you are in?



#### ACTIVITIES

#### Question

Question

If not, why not?

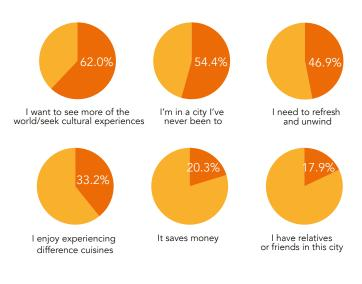
# If yes, which of the following activities have you experienced?

By far the three most popular leisure activities are: sightseeing, dining and art/culture.

### EXPLORING THE CITY

#### Question

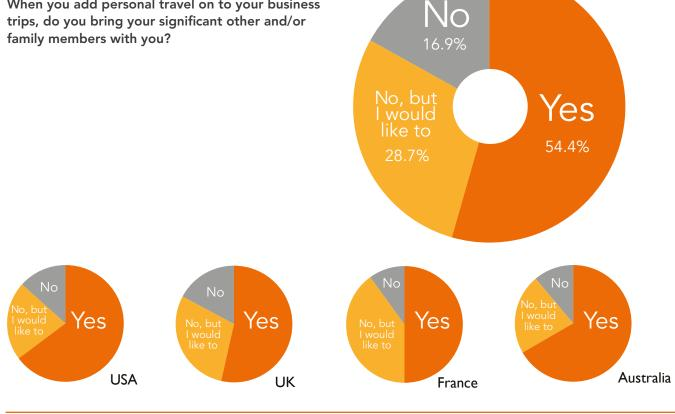
What is the primary reason you add (or would add) personal travel days to your business trips?



#### FAMILY

#### Question

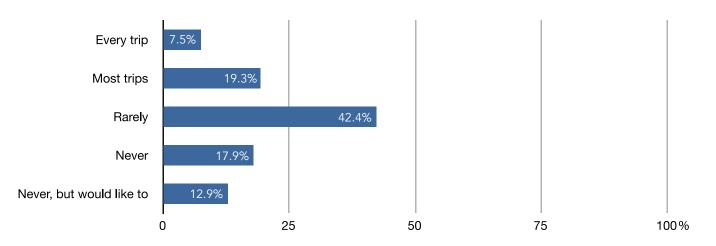
When you add personal travel on to your business



### ADDING ANOTHER CITY

#### Question

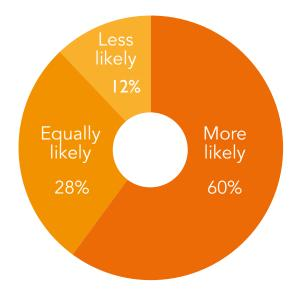
How often do you add an extra city to your business travel for leisure purposes?



### MAKING A HABIT OF BLEISURE

#### Question

Compared to five years ago, are you more or less likely to take a bleisure trip?



# THE BENEFITS OF BLEISURE

"The smart brands are those that can design products and services for our blurred lifestyles and also help us to compartmentalise when needed."

**Miriam Rayman** Cultural Intelligence Strategist

# THE BENEFITS OF BLEISURE

### ADDING VALUE

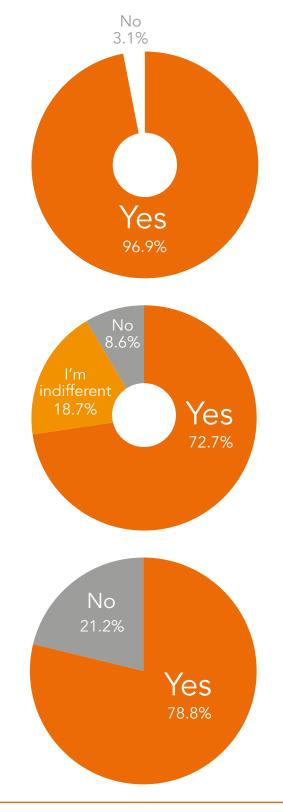
#### Question

Do you believe you gain cultural experience and knowledge by adding leisure days to your business travel?

Question Do you feel the opportunity for bleisure travel benefits you as an employee?

#### Question

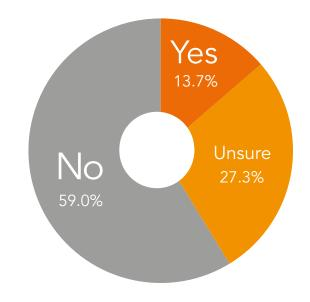
Does adding leisure trips to extended business travel (3+ weeks) bring added value to an assignment?



# THE BENEFITS OF BLEISURE

### COMPANY POLICY

Question Does your company have a policy on bleisure travel?



# THE BLEISURE REPORT 2014

BridgeStreet Global Hospitality

### SUMMARY

- 83% of respondents use time on business trips to explore the city they're visiting
- The majority of respondents (60%) have taken bleisure trips, with most (30%) respondents adding two vacation days to business trips
- Nearly half of respondents (46%) add personal travel days to business travel "every trip" or "most trips"
- More than half (54%) of travelers that take bleisure trips bring their family members or significant other with them
- 96% of respondents believe they gain cultural experience/knowledge through bleisure trips
- The top reason for bleisure travel is a desire to see the world and gain cultural experiences
- 73% of travelers feel bleisure opportunities benefit them as an employee
- 78% of respondents agree that adding leisure days to business travel adds value to work assignments
- Six out of 10 of respondents are more likely to take bleisure trips today than they were five years ago
- 94% of younger travelers are "more than" or "equally" likely to take a bleisure trip in the next five years – significantly higher than the worldwide average
- Less than 14% of respondents said "yes" when asked if their company had a policy on bleisure travel

For many business travelers the world over 'bleisure' is already a way of life.

Just as leisure travelers are always working (43% of international travelers always take their professional mobile devices with them on holiday or weekend trips<sup>1</sup>), business travelers are now often extending their stays to include a leisure component.

This is about more than rest and relaxation. Bleisure can benefit business. Almost all the business travelers that took part in this survey believed 'bleisure' helped them gain cultural experience and knowledge of the cities they were doing business in. Nearly four out of five respondees agreed that adding leisure days to business trips added value to work assignments.

While a desire for 'bleisure' is growing amongst employees, the majority of businesses have yet to embrace the concept. Very few have a formal policy in place that addresses bleisure.

Clear and fair guidance around 'bleisure' trips will, we believe, help foster trust between companies and their employees as well as motivate them, make them more productive and create a positive attitude to work/life balance. Who knows, 'bleisure' may even have a positive effect on a company's bottom line.

1. Orbitz trend report of 600 travelers (2013).

### LOCAL KNOWLEDGE REGIONAL EXPERTISE GLOBAL FOOTPRINT

BRIDGESTREET.COM